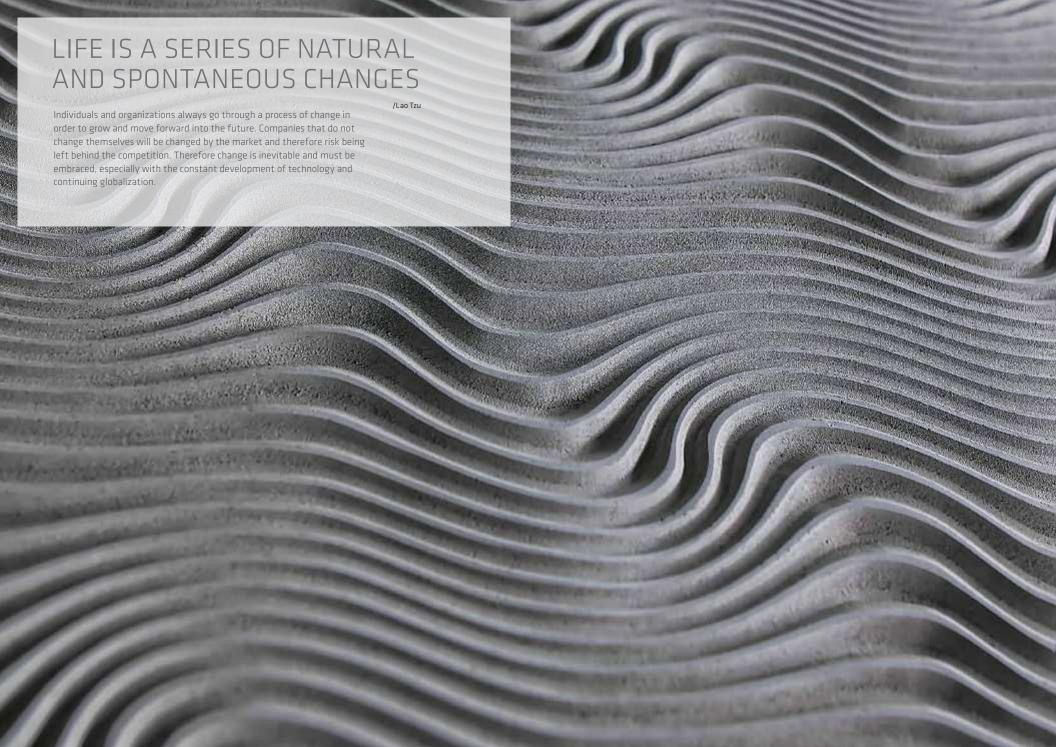



# LIMMAT BUILDING NEW TECHNICAL AND OFFICE CENTER IN ZURICH

FROM FOUNDATION TO ROOF / CONSTRUCTION AND FINISHING







#### CONTENT

06	History and development of Sika in Altstetten, Zurich
09	Why a new building?
10	The Limmat building architectural concept
12	The construction team
14	Sika has the solution from foundations to roof
18	Demolition
20	Concrete plant
22	Foundation pile driving and concreting works
26	Groundfloor slab construction
28	Walls and columns
30	Fair-faced concrete for internal walls and floors
33	Colored cast-in-place concrete finishing
34	Textured concrete finishes for coffee break rooms
36	Concrete slabs first to fourth floors
38	First to fourth floor concrete slabs
42	Fifth floor concrete slab
44	Steel roof structure
46	Building facade
58	Roof waterproofing
68	Roof waterproofing – with photovoltaic solar panels on flat roofs
70	Roof waterproofing – photovoltaic solar panels on pitched roofs and facades
72	Training facilities
76	Laboratories
78	Product laboratories for application trials and demonstrations
82	Main entrance and display area
86	Office areas and workstations
90	Walkways and entrances
94	Toilets and washrooms
96	The Riverside restaurant
102	The commercial kitchen
106	Rooftop mechanical and electrical room

# HISTORY AND DEVELOPMENT OF SIKA IN ALTSTETTEN, ZURICH

**THE DEVELOPMENT OF THIS** site at Tueffenwies is possibly one of the best examples to show the incredible evolution of Sika. Operations began here with Sika Switzerland in 1942, and right through till today, a lot of things have happened. The facilities and this complex will continue to develop and be an important cornerstone of the Altstetten community.

1942







1968



1994









#### WHY A NEW BUILDING?

SIKA HAS A DECENTRALIZED, flat organizational structure, which is designed to empower employees, promote collaborative working and encourage information exchange and innovation. "Customer first" is a cornerstone of the group values; Sika understands that it is its own people who provide the maximum benefit to its customers every day. To support this, a working environment that includes all of the necessary IT equipment, services and connections is fundamental. Therefore the alignment of Sika's values with its organizational structure and processes that are designed for team working, together with a work environment created to enhance satisfaction, improve performance and increase competitiveness in this rapidly changing world are now necessities for success.

The headquarters of Sika are located in the Altstetten District tems) of the organization, with other key departments. These of Zurich, and the Building Systems Departments have previously occupied offices located in Pfäffikon and elsewhere in the Zurich area. In this new development, the former offices and facilities for the Concrete and Waterproofing Division and Human Resources, were demolished. They moved to temporary offices in the area and in Urdorf, where EMEA had offices, and in Schlieren where IT were located as well.

A key objective was to centralize the two Construction Sales divisions (Concrete and Waterproofing, plus Building Sys-





included: Global Procurement, Quality and Sustainability, Marketing, Central Services (HR and IT), plus the EMEA Regional Management. The aim is to fully exploit the synergies of working together, instead of in different locations and also paying external rents.

New workplace concepts were introduced to support this collaborative working and information exchange, by facilitating contact between the members of different departments and working groups. The "Neubau Limmat" building is designed to accommodate up to 300 employees (meeting planned capacity needs up to 2020). There are also new laboratories and a product demonstration and application center, plus a restaurant for staff and visitors.



### THE LIMMAT BUILDING ARCHITECTURAL CONCEPT

**SIKA WILL PROVIDE THE BEST** working environment for its leaders of tomorrow, in order to support and encourage collaborative working, information exchange and very importantly innovation, all done with maximum flexibility. The intention is to continually increase employee satisfaction and improve performance, whilst sustainably achieving outstanding results for Sika. our customers and the community as well.

The building design is based on the flexible use of space for multiple functions, again reflecting the values and strengths of Sika. The Group's core competencies: sealing, bonding, damping, reinforcing and protecting: will all be materialized in this new building, following and communicating the business objectives throughout the physical space. The staff and visitors are at the center of the building's conception.

Bright, open and a pleasant working environment, with as much natural light as possible and supporting spaces for social contact are all provided. Technologies to support sustainability according to Minergie (Swiss) international standards, including for example the installation of PV Solar arrays, are also deployed extensively and integral to this building. The new working concepts applied in the Limmat have the layout

of the workplace as a combi-office or cocoon office format. Enclosed workplaces are located at the front of the building for individuals on concentrated work, with open plan offices and meeting rooms for team and project work. Training and teaching areas are included to create a comfortable and attractive environment. Overall the design supports focus, collaborative working, interaction and knowledge transfer.

#### LIMMAT 1. FLOORPLAN



There are open plan office areas, semifixed workplaces and flexibly shared workplaces for every employee. Each workstation consists of one "sitting to standing" adjustable desk with two large filing or storage cabinets. Additional areas and spaces to support collaborative working are also included.

Attractive meeting areas at specific points within these facilities are designed to promote and facilitate contact and communication between members of different working groups. The use of transparent structures also supports such informal communication. Flexible training and teaching areas are also integrated into the layout.

A modern, attractive restaurant is included with panoramic views over the Limmat river and the city of Zurich is provided for all employees and visitors.


### THE KEY OBJECTIVES OF INTRODUCING NEW WORKPLACE CONCEPTS AT SIKA ARE TO:

- Provide an enabling work environment and continually increase employee satisfaction
- Promote collaborative working, knowledge transfer and innovation
- Improve performance and thereby also increase productivity
- Support flexibility in working practices and the use of space
- Improve internal and external images by improved attraction and retention of staff and customers
- Improve access and participation in better services and processes
- Increase sustainability by improved efficiency in the use of space and resources, with reduced emissions.

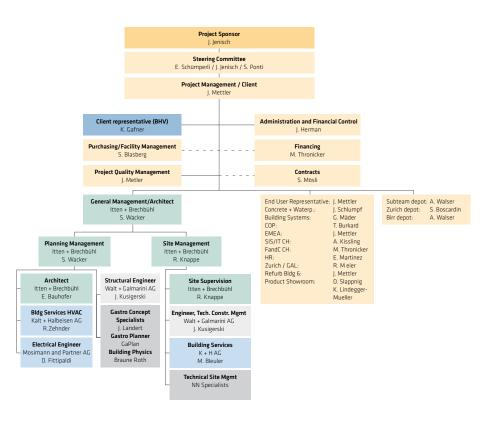




#### THE CONSTRUCTION TEAM



#### Limmat construction organization



#### MAJOR SUBCONTRACTORS

Consulting Engineers: Walt + Galmarini AG

Architects: Itten + Brechbühl AG

**Project Management:** Itten + Brechbühl AG **Electrical Engineers:** Mosimann and Partner AG

Acoustical Engineers: Braune Roth AG

**Restaurant Catering Consultants:** JLZ, Jürg Landert Catering Consultants AG

Demolition: Agir AG

Floating floor screeds: Ackermann AG Piling + Groundworks: Marti AG Structural engineering: Marti AG Jointless flooring: coSimo Floorline AG Wood flooring - parquet: Parkett Maier AG Precast concrete facade: Element AG Veltheim

Carpets: Parkett Maier AG

Roofing / Plumbing / Photovoltaic: Preisig AG Structural steelwork: Baltensperger AG External Landscaping: Walo Bertschinger AG Doors and windows: Baumgartner AG

Floor screeds: Amendola AG

Concrete floors: Walo Bertschinger AG

### SIKA HAS THE SOLUTION FROM FOUNDATIONS TO ROOF

FOR OVER 100 YEARS, Sika has been a trusted partner in countless construction projects worldwide.

Sika provides a range of products and systems from the foundations to the roof, as ideal solutions for building owners, their design and construction professionals, contractors and concrete producers. These solutions enable them to successfully design, build and refurbish their structures to perform year after year.

#### SIKA'S ONE-STOP APPROACH FOR INTEGRATED SOLUTIONS 'FOUNDATION-TO-ROOF' WAS APPLIED TO SIKA'S OWN NEW **BUILDING OF COURSE**

For new construction, Sika provides products and systems for:

- Concrete production and performance
- Concrete repair and protection
- Waterproofing basements, tanks, reservoirs and swimming pools etc.
- Structural strengthening and bonding
- Joint sealing between construction elements, for all types of joints and connections including these in facades, around windows and doors, floors, roofs, etc.
- Bonding and sealing for structural glazing and curtain walls
- Internal and external facade panel bonding
- Anchoring and grouting
- Roof waterproofing and photovoltaic system integration

For interior finishing, Sika provides: ■ Seamless resin flooring

- Wall coatings
- Tile adhesives and grouts
- Wood floor bonding systems
- Various sealants and adhesives

Sika is the largest manufacturer of high performance construction chemical products in the world. This position has been achieved and maintained by the Sika tradition and culture of spending the time required to develop and produce new products and systems, not stopping until we know it is the best solution for our customers. Sika's objective is to exceed customers' expectations by creating great solutions for their projects and supporting them through to completion in a stress-free environment.



# SIKA – THE SOLUTION FROM FOUNDATION TO ROOF

Sika's one-stop foundation-to-roof approach applied to Sika's Limmat building

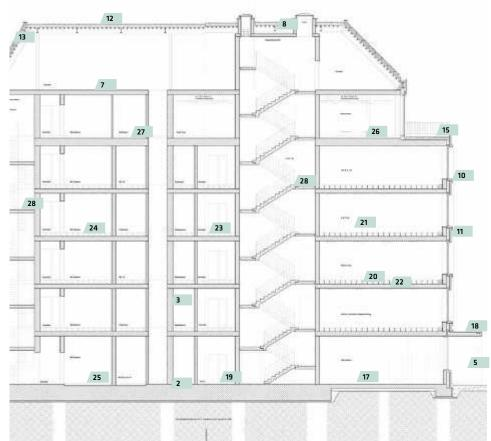
#### INCLUDES THE FOLLOWING SIKA PRODUCTS AND SYSTEMS:

	Piles	Admixtures	Sikament® MFD-2 S (HRWR)
	Ground slab	Admixtures	Sikament® MFD-2 S (HRWR)
			Sika® Control-60 (SRA)
3	Concrete Walls	Admixtures	Sikament® MFD-2 S (HRWR)
			Sika® Control-60 (SRA)
		Cosmetic finishing	Sika MonoTop®-910 N
			Sikacrete®-16 SCC
			Sika® Separol®-33 Universal
			Sika® Cosmetic
	Structural columns	Grout	SikaGrout®-314
	Colored concrete	Admixtures	Sikament® MFD-1 S (HRWR)
			Sika® Control-60 (SRA)
			Sika® ColorCrete G Colormix
			Sika® Separol®-33 Universal
	1st to 4th floor slabs	Admixtures	Sikament® MFD-2 S (HRWR)
			Sika® Control-60 (SRA)
			Sika® Antisol E-20
	5th Floor slab	Admixtures	Sikament® MFD-2 S (HRWR)
	(Technical floor)		Sika® Control-60 (SRA)
		Waterproofing	Sikadur®-188
			Sikalastic®-8800
	Steel structure	Corrosion protection	SikaCor® PUR Neu
	Facade sealing	Waterproofing	SikaMembran® System
		Sealing wood-/ metal windows	SikaFast®-5201
		Window fixing	SikaBond® AT-44R /
			SikaBond®-T2
		Window sealing	Sika® Firesil-90 grau
	Precast concrete facade	Admixtures	Sika® ViscoCrete®-20 PLUS (HRWR)
			SikaFume® HR
			Sika® ColorCrete G-920 Yellow
			Sika® ColorCrete G-110 Red
	Facade protection	Hydrophobic impregnation	Sikagard®-703 W
	Flat roof water-	Gravel ballasted	Sarnatherm® Plus EPs
	proofing	GLAVEL DAIIAS LEG	Sarnafil® TG 66-18
	,		Schutzbahn® TG-63
			Barrial Safety Handrail
_	Pitched roof	Exposed roofing	Sarnafil® TG 66-15
	. scried root	system	Accesories
	Main terrace	Green roof	Sarnatherm® Plus EPs
	i-idiii ceridee	dictiriour	Sarnafil® TG 66-18
			Schutzbahn TG-63
	Side terraces	Tiled roof	Sarnatherm® Plus EPs
	Side terraces	THEOTOOT	Sarnafil® TG 66-18
			Schutzbahn® TG-63
		The sales	
_	Training room	Flooring Deck coatings	Sikafloor® PurCem® HS-21 Glos
5			Sikagard®-551 S Primer
		Deck coatings	C11
	Tabana ta		Sikagard®-675 W ElastoColor
	Laboratories	Flooring	Sikafloor® PurCem® HS-21 Glos
7	Laboratories		Sikafloor® PurCem® HS-21 Glos Sikagard®-551 S Primer
	Laboratories  Roofing laboratories	Flooring	Sikafloor® PurCem® HS-21 Glos

19	Entrance and screen-	Flooring	SikaScreed® CTF with
	wall room		Sika® ColorCrete G-330 Black
			Sikafloor®-130
			Sikafloor®-302W+
		Sealing	Sikasil® C
0	Offices-walls	Admixtures	Admixtures for gypsum
1	Offices-floor decks	Admixtures	Admixtures for gypsum
		Adhesives supports	SikaBond® T-19 with
		suspended floors	Sika Grund® P plus
		Carpet adhesives	Klebamul HF (Klebag)
2	Offices-roof decks	Deck coatings	Sikagard®-551 S Primer
			Sikagard®-675 W ElastoColor
13	Corridors and halls	Flooring	Sika ComfortFloor® PS-24
		Deck coatings	Sikagard®-551 S Primer
			Sikagard®-675 W ElastoColor
		Sealants	Sikaflex®-11 FC+ / Sikasil® C
4	Toilets	Flooring	Sika ComfortFloor® PS-27
		Walls	Sika® DecoWall R
			20
	4		20
	9	No. of Contrast	
	9	No. 1 to the State	
	4	Bert 10	

25	Washrooms/showers	Flooring	Sika ComfortFloor® PS-27
		Walls	Sika® DecoWall R + RW
		Deck coatings	Sikagard®-551 S Primer
			Sikagard®-675 W ElastoColor
26 Restaurant		Wood floor bonding	SikaBond® AT-80
		Tile adhesive	SikaCeram®-211 Plus
		Hygienic sealing	Sikasil® C

27	Kitchen	Flooring kitchen areas	Sikafloor® MultiDur EB-39
		Walls	Sikafloor®-390 N Thixo
		Sealing	Sikasil® C
28	Stair landings	Flooring	Sikagard®-750 Deco EpoCem®
			Sikafloor®-302 W+



### **DEMOLITION**











The original offices for the Concrete and Water-proofing Division and Human Resources were located in one of the oldest buildings on the site, so together with an old warehouse, they were de-molished.

#### **CONCRETE PLANT**



The main contractor decided to use a site-batched concrete plant for maximum flexibility and optimum control of the concrete production works. This included the production of various high performance and colored concretes for different components and areas of this complicated project. Due to the compact site, batching proximity and control could help with minimal transport and delivery times to ensure consistent quality and uniformity of the colored concrete.







# FOUNDATION PILE DRIVING AND CONCRETING WORKS







### FOUNDATION PILES
















Due to the ground conditions and the building's design, the foundations required several different types and sizes of piles.

# GROUNDFLOOR SLAB CONSTRUCTION













The waterproof concrete was specified with a reduced shrinkage for the ground slab and core walls. This could be achieved through reduced water/cement ratio and the use of Sika® Control-60.

Requirements	C30/37, XC4, CI 0,10, D <sub>max</sub> =32, F3, shrinkage reduced		
Application	Concrete produced on site, pla	ced by skip	
Binder	CEM II/B-M (T-LL) 42,5	323 kg/m <sup>3</sup>	
Aggregates	0/32 mm mixed	1,945 kg/m <sup>3</sup>	
Water	Water/cement-ratio 0.47	152 l/m³	
Admixtures	Sikament® MFD-2 S (HRWR) Sika® Control-60 (SRA)	1.2% 2.0%	

#### WALLS AND COLUMNS











The main building structure consists of a cast-in-place reinforced concrete core which is externally supported by precast concrete columns. The precast columns were mechanically fixed and then grouted in place with SikaGrout®-314.

#### SIKA SOLUTIONS

- Sikament® MFD-2 S (HRWR) Sika® Control-60 (SRA)
- Sika MonoTop®-910
- Sikacrete®-16 SCC
- Sika® Separol®-33 Universal
- Sika® Cosmetic
- SikaGrout®-314

### FAIR-FACED CONCRETE FOR INTERNAL WALLS AND FLOORS





The structural core of the building contains the main access, lifts, stairs, toilet facilities and services. These areas have been cast in fair-faced concrete, giving them a unique Sika personality.

#### SIKA SOLUTIONS

- Sikament® MFD-2 S (HRWR)
- Sika® Control-60 (SRA)
- Sika Control 66 (5K)
   Sika MonoTop®-910
   Sikacrete®-16 SCC
- Sika® Separol®-33 Universal
- Sika® Cosmetic
- Sikagard®-750 Deco EpoCem® Sikafloor®-302 W+







### COLORED CAST-IN-PLACE CONCRETE FINISHING





To highlight and enhance the main entrance to the building and the laboratories, black-colored concrete was used.

Requirements	C30/37, XC4, XF1, Cl 0,10, max	k=32, F3
Application	Concrete produced on site, placed by skip	
Binder	CEM II/B-M (T-LL) 42,5	320 kg/m <sup>3</sup>
Aggregates	0/32 mm mixed aggregates	1,920 kg/m <sup>3</sup>
Water	Water/cement-ratio 0.49	156 l/m³
Admixtures	Sikament® MFD-1 S (HRWR)	1.2%
	Sika® Control-60 (SRA)	1.0%
	Sika® ColorCrete G Colormix	$7.1 \text{ kg/m}^3$


Sika® Separol® was used as the optimal formwork release agent.

### TEXTURED CONCRETE FINISHES FOR COFFEE BREAK ROOMS




Each floor has a coffee lounge area designated with refreshing green floors and acoustic ceiling panels. Another feature of these areas is a beautiful graphic wall design in a very special, textured concrete finish. Every coffee area has its own unique pattern. Special formwork and concrete with Sika admixtures and formwork release agents (Sika® Separol®) were used to produce them.
















# FIRST TO FOURTH FLOOR CONCRETE SLABS







Requirements	C30/37, XC4, CI 0,10, D <sub>max</sub> =32, F3, shrinkage reduced		
Application	Concrete produced on site, placed	by skip	
Binder	CEM II/B-M (T-LL) 42,5	323 kg/m <sup>3</sup>	
Aggregates	0/32 mm mixed	1,945 kg/m <sup>3</sup>	
Water	Water/cement-ratio 0.47	152 l/m³	
Admixtures	Sikament® MFD-2 S (HRWR)	1.2%	
	Sika® Control-60 (SRA)	2.0%	





# FIRST TO FIFTH FLOOR SLABS, WALLS AND PRECAST COLUMNS











#### SIXTH FLOOR CONCRETE SLAB













The main plant room for building services is above the 5th floor, which is where all of the mechanical and electrical services equipment is installed. It is located directly over the restaurant and kitchen on the 6th floor. Therefore, the floor slab had to be made watertight to prevent any future water penetration into the kitchen. Additionally, in order to allow the new kitchen services and equipment to be installed in the short timeframe required by the tight program, it was decided to carry out the waterproofing treatment as soon as possible on the new concrete floor slab.

#### SIKA SOLUTIONS

- Sikadur®-188
- Sikalastic®-8800

### STEEL ROOF STRUCTURE













# FACADE WINDOWS SEALING AND INSULATION









Sika Membran System has been used around all of the sealed window units that make up a majority of the facade, to ensure that all of the joints and connections are both watertight and airtight, to control thermal transfer and prevent interstitial or internal condensation. This system also prevents thermal bridging and helps to reduce heat and energy loss, which in return helps to sustainably regulate the internal environment.

#### SIKA SOLUTIONS

**Sealing:** Sika Membran System bonded to wood and metal windows.

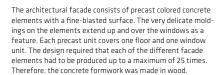
# PRECAST PRODUCTION OF FACADE ELEMENTS












Requirements	C50/60, XC4, XD1, XF1		
Application	Concrete produced in the precast factory, placed as SCC		
Binder	CEM I 52,5 White Calcite	388 kg/m³ 165 kg/m³	
Aggregates	0/8 mm	1,800 kg/m <sup>3</sup>	
Water	Water/cement-ratio 0.38 147 l/m		
Admixtures	Sika® ViscoCrete®-20 PLUS (HRWR) SikaFume® HR Sika® ColorCrete G-920 Yellow Sika® ColorCrete G-110 Red	1.29% 2.0% 0.80 kg/m <sup>3</sup> 0.27 kg/m <sup>3</sup>	







### TRANSPORTING THE PRECAST **ELEMENTS**



For transport of the precast facade elements from the factory to site, a specialist haulage company was commissioned. Special trucks with low-load platforms were used to avoid height restrictions and issues with bridges enroute.







### **ERECTION OF THE PRECAST FACADE ELEMENTS**



Before installation of the precast facade elements, the scaffolding was removed from around the building. The elements were then hoisted by the project tower crane for the erection team and placed into position in the framework of the facade, one by one and floor by floor.













# PROTECTION OF THE PRECAST FACADE ELEMENTS









After the installation of the facade elements, the exposed concrete surfaces were given additional protection with a hydrophobic impregnation.
Sikagard\*\*.703 W/-705 L was applied by low pressure spray to penetrate into the surfaces and make the blasted concrete surfaces water-repellant, which also provides long-term protection against dirt pickup, green growths and other microorganisms.



### ROOF WATERPROOFING -FLAT ROOFS





A Sarnafil® gravel ballasted roofing system was applied on the flat roof areas above the mechanical and electrical plant rooms. The waterproofing membrane is ballasted and well protected against wind uplift and other exposures with a layer of gravel.

# ROOF WATERPROOFING – FLAT ROOFS







#### GRAVEL BALLASTED ROOF

- EP / S-Therm® Plus EPS thermal insulation
- Sarnafil® TG 66-18
- Protection layer TG 63-20
- Barrial safety railing





# ROOF WATERPROOFING – PITCHED ROOFS



This sloped metal roof is waterproofed by Sarnafil® TG 66-15 membrane system including 2 layers of mineral wool thermal insulation. On the top of the membrane system were lathes, above which the solar panels were installed.

#### EXPOSED ROOFING SYSTEM

- Sarnafil® TG 66-15 membrane
- Sarnafil® accessories







### ROOF WATERPROOFING -A TERRACE WITH GARDEN














The roof terrace is waterproofed by Sarnafil® TG 66-18 membrane system, partly covered with tiles to walk on, partly vegetated extensively. With the beautiful views all around the building, it becomes a fabulous place for lunch time or any outdoor events available to all employees.

# ROOF WATERPROOFING – WITH PHOTOVOLTAIC SOLAR PANELS ON FLAT ROOFS







On the flat roof areas over the mechanical and electrical plant rooms, plus on all of the pitched roofs and in the walls of the south and west facing facades, photovoltaic panels have been installed as part of a solar power generating system. This installation can produce an impressive 110,000 KWh.



### ROOF WATERPROOFING – PHOTOVOLTAIC SOLAR PANELS ON PITCHED ROOFS AND FACADES



















There is a specifically designed Training and Education Center for Sika in the new Limmat Building. This space has direct access to the testing and application laboratories of all of Sika's different markets now located in the same facility, ensuring state-of-theart training for Sika employees and customers at the highest level. Fully integrated modular audio-visual equipment is positioned adjacent to spacious demonstration areas for the practical application and installation training of Sika products and systems. More than 250 m² of training floor area is now available to accommodate up to 50 people at a time, depending on the course.

#### DECK COATINGS

- Sikagard®-551 S Primer Sikagard®-675 W ElastoColor

#### FLOOR FINISHES

System	Sikafloor® PurCem® HS-21 Gloss
Description	Extremely durable, gloss, scratch and slip resistant,
	seamless polyurethane resin hybrid flooring system.



### PRODUCT LABORATORIES FOR APPLICATION TRIALS AND DEMONSTRATIONS









Special product specific testing and demonstration laboratories for Sika products and systems including: Sealing and Bonding, Waterproofing, liquidapplied membranes and Refurbishment have been designed and built into the new facility. These spaces are used for assessment to ensure that Sika products have optimum application characteristics, for demonstration, and for training our customers to get the best solutions. Once again the Sika Training facility is state-of-the-art.

#### FLOORING

■ Sikafloor® PurCem® HS-21 Gloss

#### DECK COATINGS

- Sikagard®-551 S Primer
- Sikagard®-675 W ElastoColor

### PRODUCT LABORATORIES FOR APPLICATION TRIALS AND DEMONSTRATIONS

















# MAIN ENTRANCE AND DISPLAY AREA

















#### FLOORING

- SikaScreed® CTF
- Sikafloor®-130 and Sikafloor®-302 W+

#### JOINT SEALING

■ Sikasil® C



# OFFICE AREAS AND WORKSTATIONS









The four main office floors are used by Sika associates working for: Corporate Target Markets – Concrete, Waterproofing, Sealing and Bonding and Refurbishment, plus Corporate Distribution, Corporate Marketing, Corporate EPQS (Engineering, Procurement, Quality and Sustainability), Corporate Human Resources and Personnel Development, EMEA Regional Management and Sika Information Systems (IT).

### ADMIXTURES FOR GYPSUM WALLS AND SUSPENDED FLOOR PANELS

Adhesive for suspended floor supports: SikaBond® T-19, plus Sika Primer® P and Sika Carpet adhesives

#### Deck coatings:

- Sikagard®-551 S Primer
- Sikagard®-675 W ElastoColor





### WALKWAYS AND ENTRANCES













System	Sika ComfortFloor® PS-24
Description	Seamless, smooth, low VOC, elastic, polyurethane floor covering, some areas with optional color flakes

#### DECK COATINGS

- Sikagard®-551 S Primer Sikagard®-675 W ElastoColor

#### SEALANTS

■ Sikaflex®-11 FC+ / Sikasil® C

### TOILETS AND WASHROOMS












#### FLOORING

System	Sika ComfortFloor® PS-27
Description	Seamless, smooth, colored, low
	VOC, tough elastic polyurethane floor

Walls: Sika® DecoWall R + RW Joint and Connections: Sikasil® C Sealant



### THE RIVERSIDE RESTAURANT



Occupying the 5<sup>th</sup> floor on the top of the building with an incredible view over the City of Zurich and the Limmat river is the new Sika Riverside Restaurant. This area has been thoughtfully designed with around 150 seats for Sika employees, customers and other visitors. In good weather, the large sliding windows open to the outside terrace that can then be used for lunch alfresco or other special events in this beautiful location.





### THE RIVERSIDE RESTAURANT











### THE RIVERSIDE RESTAURANT













#### WOOD FLOOR BONDING

- Sika Bond® AT-80
- Klebamul HF (Klebag)

#### ADDITIONAL SIKA PRODUCTS

- Sikasil® C
- SikaBond® T-2
- Sikafloor®-390 N
- SikaCeram®-211 Plus
- Sikagard®-703 W ■ Sikagard®-551 S Primer
- Sikagard®-675 W ElastoColor
- Sikasil® C







### THE COMMERCIAL KITCHEN



A state-of-the-art commercial kitchen was designed and installed, which can produce about 300 lunches a day served between 11:30 and 13:30, in addition to any special requirements for other events or occasions.

#### FLOORING

System	Sikafloor® MultiDur EB-39
Description	Broadcast colored epoxy floor finish, applied over an epoxy-hybrid screed with high chemical resistance

Walls: Sikafloor®-390 N Thixo Joint and Connection Sealing: Sikasil® C










### ROOFTOP MECHANICAL AND ELECTRICAL ROOM

















PLIBLISHED BY

Sika Services AG, Corporate Marketing, Tueffenwies 16, CH-8048 Zurich, Switzerland

PROJECT TEAM

Sika Services AG, Corporate Marketing, Sika Switzerland, Corporate Target Markets

CONCEPT, DESIGN AND REALIZATION
Sika Services AG, Corporate Marketing, Team Design and Layouting

Corporate Marketing

PHOTOGRAPHY

Gräuboffice, Element AG, Sika archive, Ricardo Gomez

## GLOBAL BUT LOCAL PARTNERSHIP



### **WE ARE SIKA**

Sika is a specialty chemicals company with a leading position in the development and production of systems and products for bonding, sealing, damping, reinforcing and protecting in the building sector and the motor vehicle industry. Sika's product lines feature concrete admixtures, mortars, sealants and adhesives, structural strengthening systems, industrial flooring as well as roofing and waterproofing systems.

Our most current General Sales Conditions shall apply. Please consult the most current local Product Data Sheet prior to any use.









**SIKA SERVICES AG**Tueffenwies 16
CH-8048 Zurich
Switzerland

Contact

Phone: +41 58 436 40 40

www.sika.com